
# **RPMS Portfolio Sizes**

RPMS portfolio sizes are crucial factors to consider when developing an efficient and effective RPMS portfolio. They increase the reliability and formality of your portfolio, and you have a number of options at your disposal for both school and organizational purposes.



### **RPMS Portfolio Sizes Standard**

#### **US Letter Size**

The US letter size, which is the norm for academic and professional papers, measures 216 x 279 mm (8.5 x 11 inches). It is the most common size utilized by businesses and educational institutions to construct RPMS portfolios to assess, track, and keep tabs on their employees.

#### **US Legal Size**

The legal size, which measures 216 x 356 mm or 8.5 x 14 inches, is typically used for a variety of documents, including letters, forms, and legal papers. It is often necessary to create an RPMS portfolio in

legal size, especially when the RPMS sections, such as the key results area (KRA) and means of verification (MOV), require a lot of content.

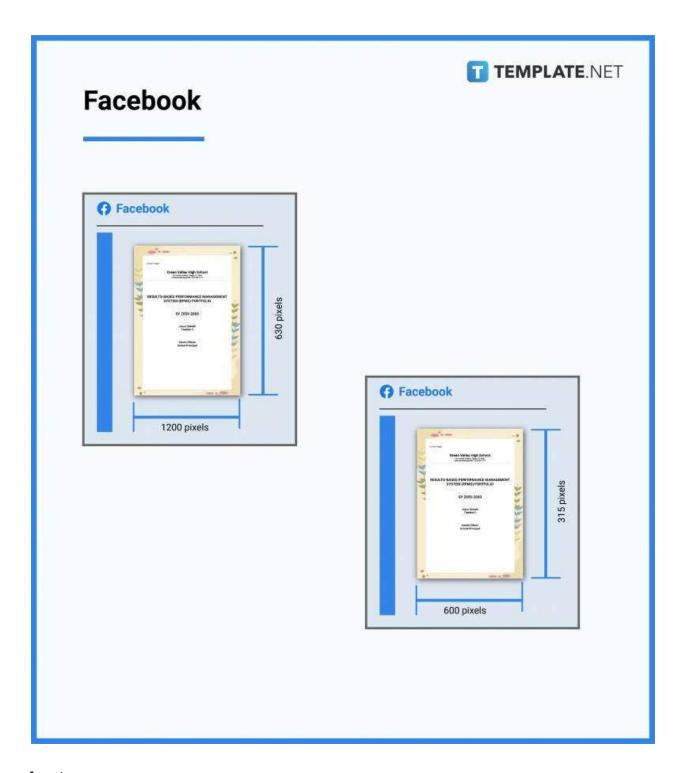
#### A4 Size

The optimal and best size for the majority of formal documents is A4, which is 8.3 by 11.7 inches (21.0 by 29.7 cm) in size. It is the most widely used measurement for constructing Results-Based Performance Management System (RPMS) portfolios, which contain pages, including a cover page or front cover, a table of contents, key result areas (KRAs), objectives, and means of verification (MOV).

# **RPMS Portfolio Sizes for Digital**

#### **Facebook**

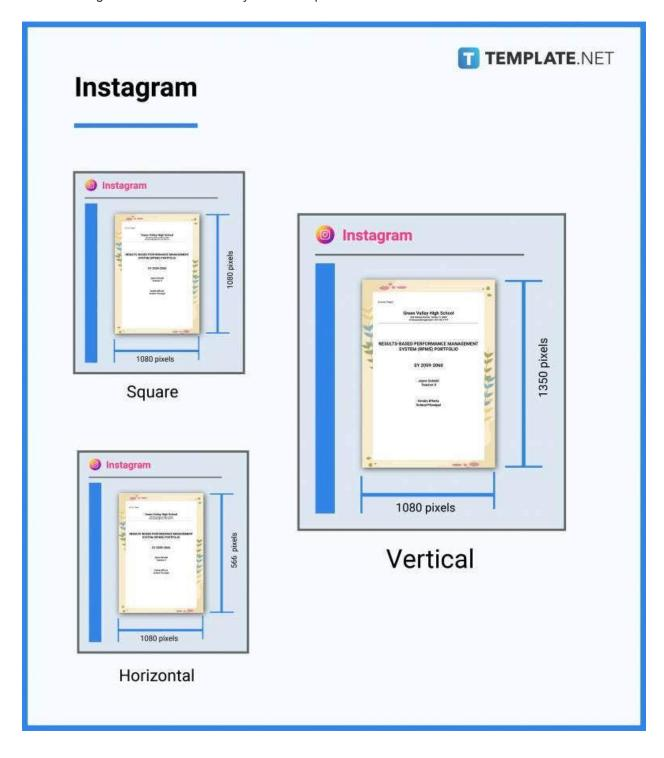
The significance of Facebook post formats and sizes cannot be overstated. The number of people who see, interact with, and share a Facebook post might vary depending on its size. The ideal size to post a graphic for your RPMS portfolio on Facebook is 1200 x 630 pixels with a 1.91:1 aspect ratio, although you can use the 600 x 315 pixels size for your post.



# Instagram

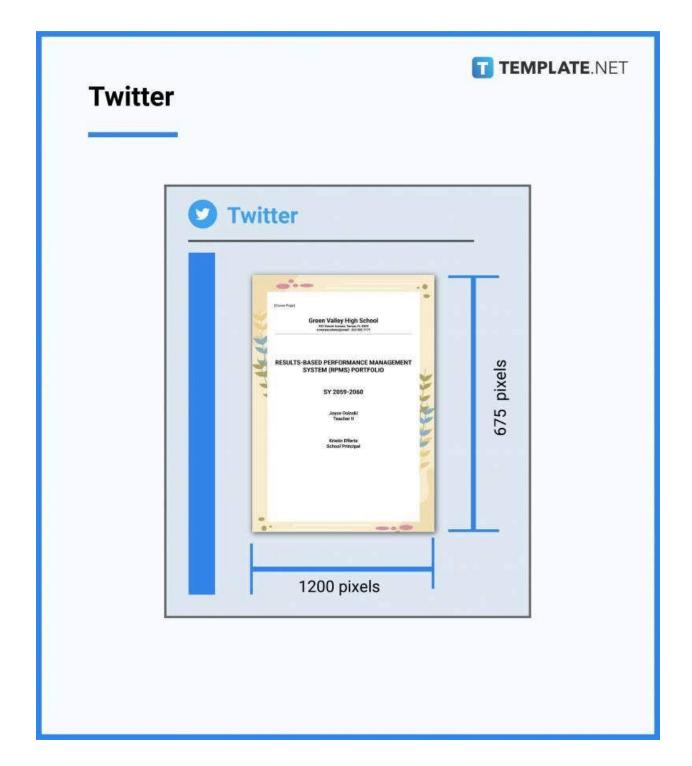
Instagram is a social media platform where the quality of the image is highly important. Instagram posts can be square (1080 pixels by 1080 pixels at a 1:1 aspect ratio), horizontal (1080 pixels by 566 pixels at a

1.91:1 aspect ratio), or vertical (1080 pixels by 1350 pixels at a 4:5 aspect ratio). It is an excellent option for distributing informative content for your RPMS portfolio.



# **Twitter**

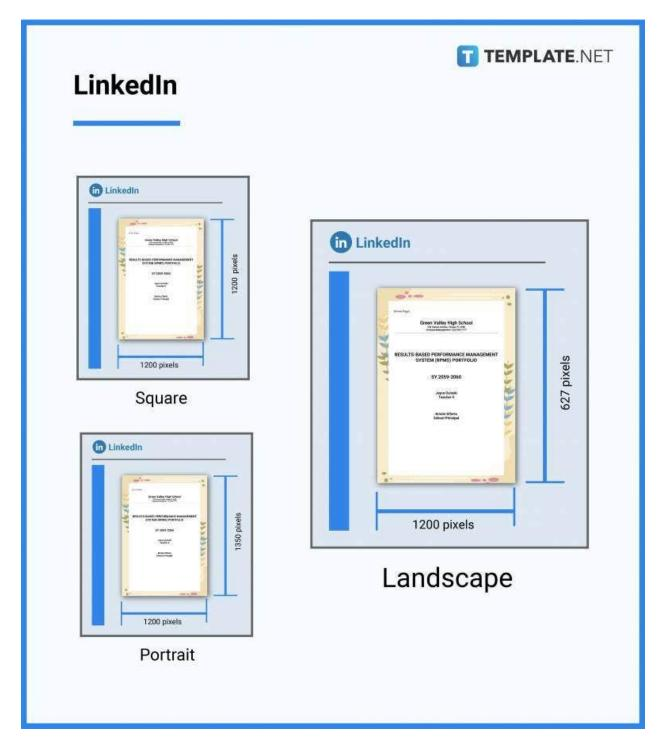
One of the biggest social media platforms where you can communicate in less than 280 characters is Twitter. Users frequently illustrate or communicate with images; thus, Twitter users are fortunate that the network also has an image-posting feature. The suggested image size is 1200 x 675 pixels with a 16:9 aspect ratio. The only file types accepted for your Twitter posts are JPEG, PNG, and GIF, and the maximum file size is 5 MB.



# LinkedIn

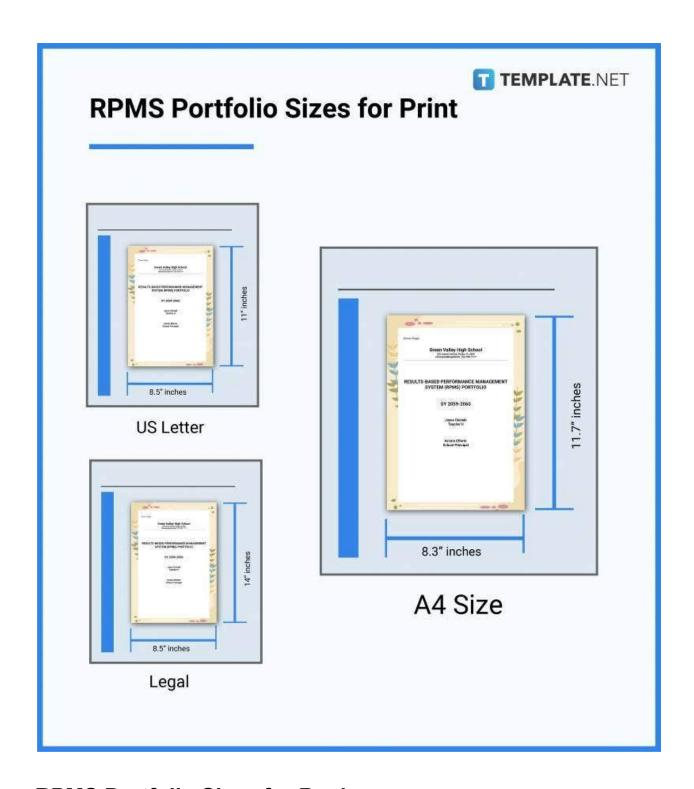
Any business can acquire credibility on LinkedIn and make significant connections with recognized experts and companies from various industries. It is the greatest platform for fostering professional connections while showcasing your potent RPMS portfolio. There are three common post sizes that you

can use: square (1200 x 1200 pixels), portrait (1080 x 1350 pixels), and landscape (1200 x 627 pixels). For shared link posts, you can also use the 1200 x 627 pixels size with an aspect ratio of 1.91:1.



# **RPMS Portfolio Sizes for Print**

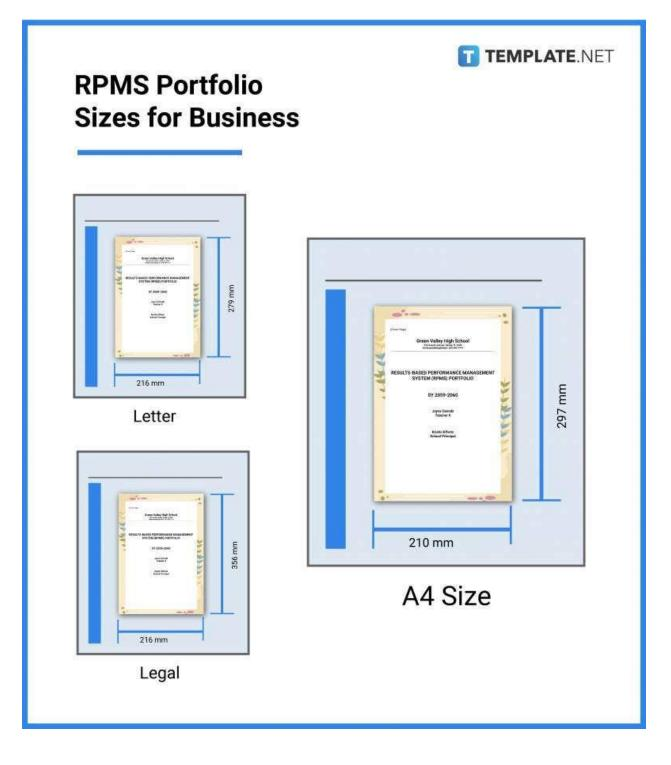
A lot of downloadable RPMS portfolios can be found online, ready to print and edit using MS Word. US letter size (8.5 by 11 inches), legal size (8.5 by 14 inches), and A4 size (8.3 by 11.7 inches) are the standard sizes mostly used for printing RPMS portfolios. You can also add a variety of styles and themes to your RPMS portfolio to make it look more appealing and presentable.



# **RPMS Portfolio Sizes for Business**

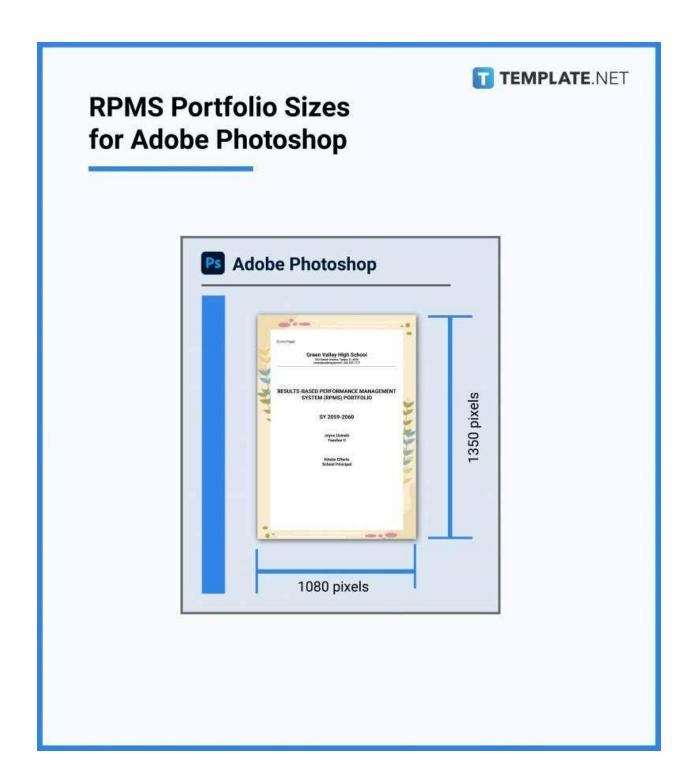
Businesses need to require an RPMS portfolio for every employee as a form of assessment to evaluate, manage, and monitor their work development and professional growth. An RPMS portfolio's standard sizes for business include the US letter (216 x 279 mm), legal (216 x 356 mm), and A4 (210 by 297 mm).

You can download an editable RPMS portfolio from the web, and you may refer to the RPMS Manual as a guide for supporting objectives that you can possibly include in the document.



# **RPMS Portfolio Sizes for Adobe Photoshop**

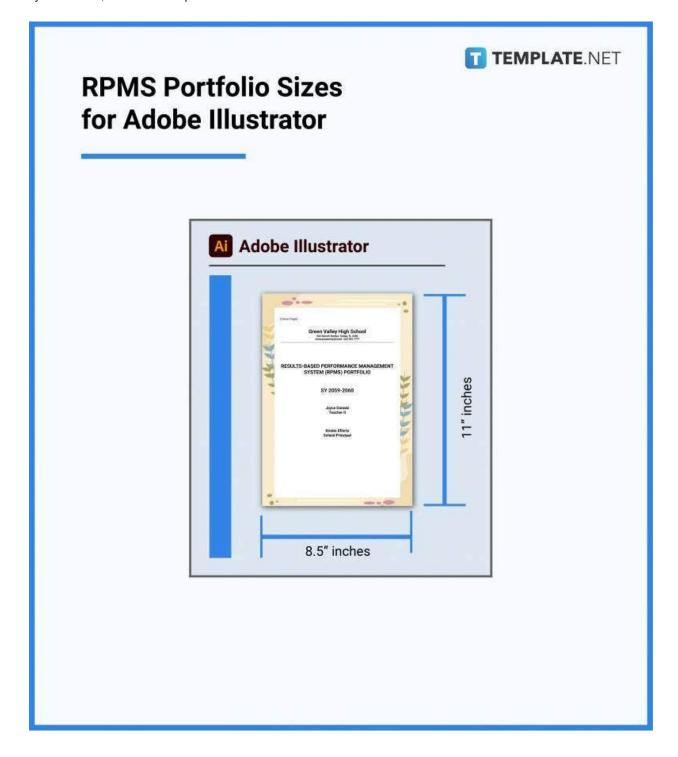
Adobe Photoshop is a photo-editing application for creating great visuals to market or advertise products and services to target markets, making it a useful tool for improving your RPMS portfolios. To meet a business or individual demands and the content they contain, users can construct their RPMS portfolios from a blank canvas. By going to the Image menu and selecting canvas size, you can set your document's width and height to the proper dimensions of 1080 x 1350 pixels.



### **RPMS Portfolio Sizes for Adobe Illustrator**

Another photo editing application from Adobe, Adobe Illustrator, enables users to create a variety of designs and visuals for a document. Teachers and employees that create RPMS portfolio graphics for schools and organizations must make sure the design exudes formality and professionalism and includes

all the information required to serve the document's purpose. The standard Illustrator canvas size is 8.5 by 11 inches, which is comparable to a US letter.



#### **RPMS Portfolio Sizes FAQs**

#### What is the size of the RPMS portfolio?

The most commonly used sizes for an RPMS portfolio are the US letter size, the legal size, and the A4 size.

#### What should be included in a high school portfolio?

A cover page containing the student's contact information, the high school's address, phone number, and email, followed by a copy of the student's high school transcript, are common components of a high school portfolio, among others.

#### Is IPCRF part of RPMS?

Yes, the Individual Performance Commitment and Review Form (IPCRF) is one of the performance appraisal forms in the RPMS.

#### What is the width of a portfolio?

The standard widths of a portfolio are 8.5 inches and 8.3 inches.

# How do I organize my portfolio RPMS?

Prepare a table of contents and a cover page, compile MOV of objectives that are under the same KRA, use tab labels to organize the objectives and KRAs, compile all MOV in ascending order, and produce a second copy of your RPMS portfolio for the rater.

#### What size should a portfolio be?

A portfolio should be in the US letter, legal, or A4 sizes.

#### What is an RPMS PPST teacher?

An RPMS-PPST teacher is a qualified teacher who passes the standard rating of the RPMS portfolio.

#### What should a portfolio look like?

A portfolio should include your resume, samples of your work, a list of other skills and achievements, any certifications you've obtained, letters of recommendation, news articles about you or the projects you worked on, and awards.

#### What are the parts of RPMS?

The most common parts of RPMS include a cover page, table of contents, key results area (KRA), objectives, and means of verification (MOV).

# What is the definition of a student portfolio?

A student portfolio is a thorough and continuing collection of works-in-progress, plans, and other pieces of evidence that show the student's current level of academic achievement and act as an evaluation tool.