iSolved Reports

SAMPLE PAYROLL REPORTS



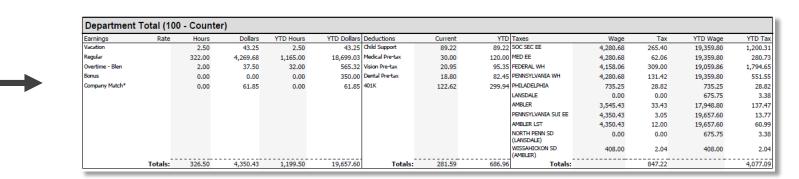


Revision: November 26, 2014

Payroll Register

This report displays the payroll details of every check generated for the current payroll run.

Client ID: D Pay Group: V Check Date: 1 Run Date: 1	Veekly .0/10/2014	ł	umber: 10			Demo1 - T	L REGISTE			Period Pi	egin Date: 10/9 End Date: 10/3 ay Period: 6 yroll Type: Reg	6/2014		
Mark Ingram Emp #: 0014 Department: 100	XXX-XX-4	L se	Any Street sdale, PA 19446		eral: Single te PA:		empts: 1 empts:	Addl Tax: Addl Tax:	Res State: PA Work State: PA	mouny macor	15.0000 Active	Hire Date: Birth Date:	10/1/2014 3/12/XXXX	Employee Level Detail
REGULAR CHECK		Gross Wa	ge: 191.25	Paid Gross: 1	91.25 N	et Pay: 145.48	Direct D	eposit: - None -		Check Amou	int: 145.48	Check #:	1057	Employee
Earnings	Rate	Hours	Dollars	YTD Hours	YTD Dollars	Deductions	Current	YTD Taxe	s	Wage	Tax	YTD Wage	YTD Tax	Lavial Datail
Regular	15.0000	12.75	191.25	25.50	1,382.50	Vision Pre-tax	3.00	6.00 SOC	SEC EE	185.25	11.48	1,370.50	84.97	l evel Detail
						Dental Pre-tax	3.00	6.00 MED	EE	185.25	2.68	1,370.50	19.87	
						401K	11.48	22.96 FEDE	RAL WH	173.77	5.45	1,347.54	210.90	
								PENN	SYLVANIA WH	185.25	5.69	1,370.50	31.38	
								AMBL	ER	185.25	1.85	1,370.50	3.70	
								PENN	SYLVANIA SUI EE	191.25	0.14	1,382.50	0.97	
									ER LST	191.25	1.00	1,382.50	2.00	
	Totals:	12.75	191.25	25.50	1,382.50	Totals:	17.48	34.96	Totals:		28.29		353.79	



Company Tot	al												
Employees Paid: Live Checks: Vouchers:	15 15 0	Check Nu	nuals Included: mbers: posit Vouchers:	None 1049 - 1064 None		Total Net Pa Live Check N Direct Depos	let Pay:	4,590.92 4,590.92 0	Total Check Amou Live Check Amou Total Direct Depo	nt:	4,590.92 4,590.92 0.00	Active: Inactive: Terminated:	15 0 0
Earnings	Rate	Hours	Dollars	YTD Hours	YTD Dollars	Deductions	Current	YTD	Taxes	Wage	Tax	YTD Wage	YTD Ta:
Vacation		2.50	43.25	2.50	43.25	Child Support	89.22	89.22	SOC SEC EE	6,070.70	376.38	28,929.52	1,793.63
Regular		414.75	6,068.30	1,577.75	27,647.65	Medical Pre-tax	30.00	120.00	MED EE	6,070.70	88.02	28,929.52	419.4
Overtime - Blen		2.00	37.50	32.00	565.32	Vision Pre-tax	25.25	114.70	FEDERAL WH	5,882.66	457.27	28,285.46	2,670.0
Bonus		0.00	0.00	0.00	1,009.80	Dental Pre-tax	23.10	101.80	PENNSYLVANIA WH	6,070.70	186.38	28,929.52	834.6
Company Match*		0.00	72.42	0.00	72.42	401K	188.04	644.06	PHILADELPHIA	735.25	28.82	735.25	28.82
									LANSDALE	0.00	0.00	675.75	3.3
									AMBLER	5,335.45	43.60	27,518.52	203.2
									PENNSYLVANIA SUI EE	6,149.05	5.01	29,266.02	20.5
									AMBLER LST	6,149.05	15.00	29,266.02	78.3
									NORTH PENN SD (LANSDALE)	0.00	0.00	675.75	3.3
									WISSAHICKON SD (AMBLER)	408.00	2.04	408.00	2.0
	Totals:	419.25	6,149.05	1.612.25	29,266.02	Totals:	355.61	1,069.78	Totals:		1.202.52		6,057.4

Department

Totals

Company
 Totals



This report displays a summary of all payroll funding, check counts, wages, taxes, hours, earnings, deductions, and memo calculations.

Client ID: Demo1 - The Coffe Pay Group: Weekly	ee Shop			SUMMARY ffee Shop		Period Begin Date: 10/9/2014 Period End Date: 10/16/2014	ł
Check Date: 10/10/2014 Run Date: 10/8/2014 R	Run Number: 10		DBA: Mo	rning Grind		Pay Period: 6 Payroll Type: Regular Pay	roll
			*** PAYROLL	FUNDING ***			
ebit Type	Bank	Name	Transit Ro	uting # Bank Account #	Counts	Amount	ACH Debit
cks	PNCB	ANK, NATIONAL ASSOCIATION	*****0053	*****6789	15	\$4,590.92	\$0.00
ect Deposits	PNCB	ANK, NATIONAL ASSOCIATION	*****0053	*****6789		\$0.00	\$0.00
tals:					15	\$4,590.92	\$0.00
x Liabilities						\$1,929.51	\$0.00
ird Party Checks	PNCB	ANK, NATIONAL ASSOCIATION	*****0053	*****6789	1	\$89.22	\$0.00
ird Party Electronic Payment	PNCB	ANK, NATIONAL ASSOCIATION	*****0053	*****6789		\$0.00	\$0.00
tals:					1	\$2,018.73	\$0.00
I ACH Debit:					Transmit D	ate: 10/9/2014	¢0.00
					Impound D	ate: 10/9/2014	\$0.00
	tems):					ate: 10/9/2014	\$6,609.65
	tems):		*** PAYROLI	L TOTALS ***		ate: 10/9/2014	-
tal Payroll Funding (all it Payroll Totals	-	Totals By Check Ty	ре	Counts By Check Type		Employee Count	\$6,609.65 s
tal Payroll Funding (all it Payroll Totals Pay Checks	\$4,590.92	Total Live Checks	pe \$4,590.92	Counts By Check Type Total Live Checks	15 Acti	Employee Count	\$6,609.65
tal Payroll Funding (all it Payroll Totals Pay Checks ect Deposits	\$4,590.92 \$0.00	Total Live Checks Additional Checks	pe \$4,590.92 \$0.00	Counts By Check Type Total Live Checks Additional Checks	15 Acti 0 Inac	Employee Count ve Employees Paid ctive Employees Paid	\$6,609.65 s 15 0
tal Payroll Funding (all it Payroll Totals Pay Checks ect Deposits	\$4,590.92 \$0.00	Total Live Checks Additional Checks Manual Checks	pe \$4,590.92 \$0.00 \$0.00	Counts By Check Type Total Live Checks Additional Checks Manual Checks	15 Acti 0 Inac	Employee Count	\$6,609.65 s
tal Payroll Funding (all it Payroll Totals Pay Checks ect Deposits ** Total Net Payroll	\$4,590.92 \$0.00 \$4 ,590.92	Total Live Checks Additional Checks Manual Checks Void Checks/Direct Deposits	pe \$4,590.92 \$0.00 \$0.00 \$0.00	Counts By Check Type Total Live Checks Additional Checks Manual Checks Void Checks	15 Acti 0 Inac 0 Terr 0 Tota	Employee Count ve Employees Paid ctive Employees Paid minated Employees Paid al Employees Paid	\$6,609.65 s 15 0 0 15
Payroll Funding (all it Payroll Totals Pay Checks ect Deposits ** Total Net Payroll al Taxes	\$4,590.92 \$0.00 \$4,590.92 \$1,929.51	Total Live Checks Additional Checks Manual Checks Void Checks/Direct Deposits Third Party Sick Checks	pe \$4,590.92 \$0.00 \$0.00 \$0.00 \$0.00	Counts By Check Type Total Live Checks Additional Checks Manual Checks Void Checks Third Party Sick Checks	15 Activ 0 Inac 0 Terr 0 Tota 0 Activ	Employee Count ve Employees Paid ctive Employees Paid minated Employees Paid al Employees Paid ve Employee Count	\$6,609.65 s 15 0 0
Al Payroll Funding (all it Payroll Totals Pay Checks ct Deposits * Total Net Payroll	\$4,590.92 \$0.00 \$4,590.92 \$1,929.51	Total Live Checks Additional Checks Manual Checks Void Checks/Direct Deposits Third Party Sick Checks Adjustments	pe \$4,590.92 \$0.00 \$0.00 \$0.00 \$0.00 \$0.00	Counts By Check Type Total Live Checks Additional Checks Manual Checks Void Checks Third Party Sick Checks Adjustments	15 Acti 0 Inac 0 Terr 0 Tota 0 Acti 0 Inac	Employee Count ve Employees Paid ctive Employees Paid minated Employees Paid al Employees Paid ve Employee Count ctive Employee Count	\$6,609.65 s 15 0 0 15
Al Payroll Funding (all it Payroll Totals Pay Checks th Deposits * Total Net Payroll I Taxes * Total Payroll	\$4,590.92 \$0.00 \$4,590.92 \$1,929.51 \$6,520.43	Total Live Checks Additional Checks Manual Checks Void Checks/Direct Deposits Third Party Sick Checks Adjustments Direct Deposits (0)	pe \$4,590.92 \$0.00 \$0.00 \$0.00 \$0.00 \$0.00 \$0.00	Counts By Check Type Total Live Checks Additional Checks Manual Checks Void Checks Third Party Sick Checks Adjustments Vouchers (Direct Deposit)	15 Acti 0 Inac 0 Terr 0 Totz 0 Acti 0 Inac 0 Inac 0 Terr	Employee Count ve Employees Paid tive Employees Paid minated Employees Paid al Employees Paid ve Employee Count ctive Employee Count minated Employee Count	\$6,609.65 s 15 0 0 15 15 15 0 0
tal Payroll Funding (all it Payroll Totals t Pay Checks ect Deposits ** Total Net Payroll tal Taxes ** Total Payroll yroll Adjustments	\$4,590.92 \$0.00 \$4,590.92 \$1,929.51 \$6,520.43	Total Live Checks Additional Checks Manual Checks Void Checks/Direct Deposits Third Party Sick Checks Adjustments	pe \$4,590.92 \$0.00 \$0.00 \$0.00 \$0.00 \$0.00 \$0.00	Counts By Check Type Total Live Checks Additional Checks Manual Checks Void Checks Third Party Sick Checks Adjustments	15 Acti 0 Inac 0 Terr 0 Totz 0 Acti 0 Inac 0 Inac 0 Terr	Employee Count ve Employees Paid ctive Employees Paid minated Employees Paid al Employees Paid ve Employee Count ctive Employee Count	\$6,609.65 s 15 0 0 15 15 15 0
otal Payroll Funding (all it	\$4,590.92 \$0.00 \$4,590.92 \$1,929.51 \$6,520.43 \$0.00	Total Live Checks Additional Checks Manual Checks Void Checks/Direct Deposits Third Party Sick Checks Adjustments Direct Deposits (0) Total Third Party Pays	pe \$4,590.92 \$0.00 \$0.00 \$0.00 \$0.00 \$0.00 \$0.00 \$89.22	Counts By Check Type Total Live Checks Additional Checks Manual Checks Void Checks Third Party Sick Checks Adjustments Vouchers (Direct Deposit)	15 Acti 0 Inac 0 Terr 0 Tota 0 Acti 0 Inac 0 Inac 0 Inac 1 Tota	Employee Count ve Employees Paid tive Employees Paid minated Employees Paid al Employees Paid ve Employee Count ctive Employee Count minated Employee Count	\$6,609.65 s 15 0 0 15 15 15 0 0

iSolved Network

This report displays a summary of all payroll funding, check counts, wages, taxes, hours, earnings, deductions, and memo calculations.

Client ID: Demo1 - The Coffee Shop Pay Group: Weekly Check Date: 10/10/2014 Run Date: 10/8/2014 Run Number:	10		The Co	SUMMARY ffee Shop rning Grind		Period Begin Date: 10/9/2014 Period End Date: 10/16/2014 Pay Period: 6 Payroll Type: Regular Payroll			
			*** PAYROL	L TAXES ***					
	CURR	ENT		MTD	(QTD		YTD	
Federal Deposits	Wages	Taxes	Wages	Taxes	Wages	Taxes	Wages	Taxes	
FEDERAL WH	5,882.66	457.27	28,285.46	2,670.05	28,285.46	2,670.05	28,285.46	2,670.05	
MED EE (1.450000%)	6,070.70	88.02	28,929.52	419.49	28,929.52	419.49	28,929.52	419.49	
MED ER (1.450000%)	6,070.70	88.01	28,929.52	419.49	28,929.52	419.49	28,929.52	419.49	
SOC SEC EE (6.200000%)	6,070.70	376.38	28,929.52	1,793.63	28,929.52	1,793.63	28,929.52	1,793.63	
SOC SEC ER (6.200000%)	6,070.70	376.38	28,929.52	1,793.63	28,929.52	1,793.63	28,929.52	1,793.63	
Total Federal Deposits		1,386.06		7,096.29		7,096.29		7,096.29	
State/Local Employee Tax	Wages	Taxes	Wages	Taxes	Wages	Taxes	Wages	Taxes	
AMBLER LST (PA)	6,149.05	15.00	29,266.02	78.32	29,266.02	78.32	29,266.02	78.32	
AMBLER (PA) (0.500000%)	5,335.45	43.60	27,518.52	203.21	27,518.52	203.21	27,518.52	203.21	
LANSDALE (PA) (0.500000%)	0.00	0.00	675.75	3.38	675.75	3.38	675.75	3.38	
NORTH PENN SD (LANSDALE) (PA) (0.500000%)	0.00	0.00	675.75	3.38	675.75	3.38	675.75	3.38	
PENNSYLVANIA SUI EE (0.070000%)	6,149.05	5.01	29,266.02	20.50	29,266.02	20.50	29,266.02	20.50	
PENNSYLVANIA WH	6,070.70	186.38	28,929.52	834.65	28,929.52	834.65	28,929.52	834.65	
PHILADELPHIA (PA) (3.920000%)	735.25	28.82	735.25	28.82	735.25	28.82	735.25	28.82	
WISSAHICKON SD (AMBLER) (PA) (0.500000%)	408.00	2.04	408.00	2.04	408.00	2.04	408.00	2.04	
Total State/Local Employee Tax		280.85		1,174.30		1,174.30		1,174.30	
Employer Tax	Wages	Taxes	Wages	Taxes	Wages	Taxes	Wages	Taxes	
FUTA ER (0.600000%)	6,070.70	36.40	28,929.52	173.56	28,929.52	173.56	28,929.52	173.56	
PENNSYLVANIA SUI ER (3.678500%)	6,149.05	226.20	29,266.02	1,076.55	29,266.02	1,076.55	29,266.02	1,076.55	
Total Employer Tax		262.60		1,250.11		1,250.11		1,250.11	
Total Taxes		1,929.51		9,520.70		9,520.70		9,520.70	

Payroll tax detail for current payroll, month-to-date, quarter-to-date, and year-to-date.

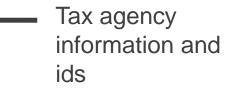


This report displays a summary of all payroll funding, check counts, wages, taxes, hours, earnings, deductions, and memo calculations.

Client ID: Demo1 - The Coffee Shoo Pay Group: Weekly Check Date: 10/10/2014 Run Date: 10/8/2014 Run Numb	er: 10		The Cof	SUMMARY fee Shop ning Grind		Period Begin Date: 10/9/2014 Period End Date: 10/16/2014 Pay Period: 6 Payroll Type: Regular Payroll				
			*** EMPLOYER T	AX EXPENSE ***						
	CURR	ENT	N	1TD	(QTD		YTD		
Employer Tax	Wages	Taxes	Wages	Taxes	Wages	Taxes	Wages	Taxes		
FUTA ER (0.600000%)	6,070.70	36.40	28,929.52	173.56	28,929.52	173.56	28,929.52	173.56		
MED ER (1.450000%)	6,070.70	88.01	28,929.52	419.49	28,929.52	419.49	28,929.52	419.49		
SOC SEC ER (6.200000%)	6,070.70	376.38	28,929.52	1,793.63	28,929.52	1,793.63	28,929.52	1,793.63		
PENNSYLVANIA SUI ER (3.678500%)	6,149.05	226.20	29,266.02	1,076.55	29,266.02	1,076.55	29,266.02	1,076.55		
Total Employer Tax		726.99		3,463.23		3,463.23		3,463.23		

	Tax Agency Id'	S	
State	Tax Agency	Tax ld	
Federal	Internal Revenue Service	22-1234567	
New Jersey	New Jersey SIT	*** Missing ***	
Pennsylvania	Berkheimer Associates	23456888	
Pennsylvania	Berks County EIT Bureau	*** Missing ***	
Pennsylvania	Blair County Tax Collection Bureau	*** Missing ***	
Pennsylvania	Cameron County EIT Office	*** Missing ***	
Pennsylvania	Capital Tax Collection Bureau	*** Missing ***	
Pennsylvania	Central Tax Bureau - EIT	*** Missing ***	
Pennsylvania	Central Tax Bureau of PA - Corp HQ	*** Missing ***	
Pennsylvania	Central Tax Bureau of PA, Inc Bridgeville	*** Missing ***	
Pennsylvania	Chambersburg Wage Tax Office	*** Missing ***	
Pennsylvania	Danville Area EIT Office	*** Missing ***	
Pennsylvania	Don Wilkinson Agency	*** Missing ***	
Pennsylvania	Earned Income Tax Office	*** Missing ***	
Pennsylvania	Forest County Tax Assessment Office	*** Missing ***	
Pennsylvania	Joni Millikin	*** Missing ***	
Pennsylvania	Jordan Tax Service	*** Missing ***	
Pennsylvania	Keystone Central Tax Office	*** Missing ***	
Pennsylvania	Keystone Municipal Collections	1234556	
Pennsylvania	Lancaster Co. Tax Collection Bureau	*** Missing ***	
Pennsylvania	Mary G. Cellini	*** Missing ***	
Pennsylvania	Miffco Tax Service, Inc.	*** Missing ***	

 Employer tax
 detail for current payroll, monthto-date, quarterto-date, and year-to-date.





This report displays a summary of all payroll funding, check counts, wages, taxes, hours, earnings, deductions, and memo calculations.

Client ID: Demo1 - The Coffee Shop Pay Group: Weekly Check Date: 10/10/2014 Run Date: 10/8/2014 Run Number:	10		The	LL SUMMARY Coffee Shop Morning Grind			Period Begin Date: 10/9/2014 Period End Date: 10/16/2014 Pay Period: 6 Payroll Type: Regular Payroll			
			*** EARNINGS	& DEDUCTIONS *	**					
	CUR	RENT		MTD		QTD		YTD		
Earnings	Hours	Dollars	Hours	Dollars	Hours	Dollars	Hours	Dollars		
Vacation	2.50	43.25	2.50	43.25	2.50	43.25	2.50	43.25		
Regular	414.75	6,068.30	1,577.75	27,647.65	1,577.75	27,647.65	1,577.75	27,647.65		
Overtime - Blen	2.00	37.50	32.00	565.32	32.00	565.32	32.00	565.32		
Bonus	0.00	0.00	0.00	1,009.80	0.00	1,009.80	0.00	1,009.80		
Total Earnings	419.25	6,149.05	1,612.25	29,266.02	1,612.25	29,266.02	1,612.25	29,266.02		
Memo Calculations	Hours	Dollars	Hours	Dollars	Hours	Dollars	Hours	Dollars		
Company Match	0.00	72.42	0.00	72.42	0.00	72.42	0.00	72.42		
Total Memo Calculations	0.00	72.42	0.00	72.42	0.00	72.42	0.00	72.42		
Deductions		Dollars		Dollars		Dollars		Dollars		
Child Support		89.22		89.22		89.22		89.22		
Medical Pre-tax		30.00		120.00		120.00		120.00		
Vision Pre-tax		25.25		114.70		114.70		114.70		
Dental Pre-tax		23.10		101.80		101.80		101.80		
401K		188.04		644.06		644.06		644.06		
Total Deductions		355.61		1,069.78		1,069.78		1,069.78		

Earnings and deductions detail for current payroll, month-to-date, quarter-to-date, and year-to-date.



Labor Allocation Summary

This report displays a company summary of Current, MTD, QTD, and YTD accumulations for hours, earnings, EE and ER taxes, deductions, memo calculations, and unpaid earnings based on charge-to labor.

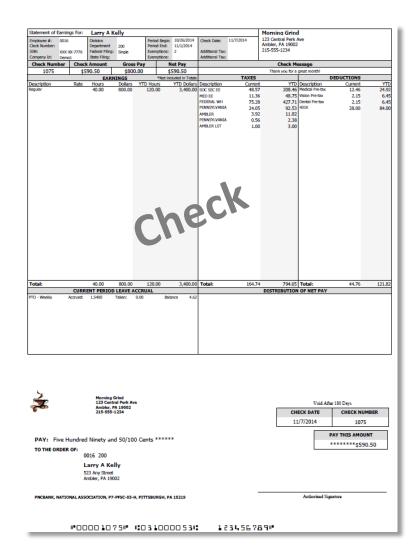
Client ID: Demo1 - The Coffee Sho	D	LA	BOR ALLOCAT	FION SUMM	ARY	Period Begin Da	ate: 11/16/2014	
Pay Group: Weekly Check Date: 11/28/2014			The Coffe	ee Shop			ate: 11/22/2014	
	imber: 25		Group By: D	epartment			/pe: Regular Payrol	I
	Current	t	Month To	Date	Quart	er To Date	Year To	Date
	Hours	Dollars	Hours	Dollars	Hours	Dollars	Hours	Dollars
Department(100 - Counter)								
Pays:								
Vacation	+		8.00	80.00	10.50	123.25	10.50	123.2
Regular	480.00	6,362.00	873.00	11,248.50	1,369.75	17,772.87	1,369.75	17,772.8
Overtime - Blen			2.50	47.82	4.50	85.32	4.50	85.3
Ave Overtime				66.67		66.67		66.6
Cell Phone Reim				490.00		490.00		490.0
Total Gross Pay:	480.00	6,362.00	883.50	11,932.99	1,384.75	18,538.11	1,384.75	18,538.1
Employee Taxes:								
SOC SEC EE	+	389.20		693.10		1.094.38		1,094.3
MED EE		91.00		162.07		255.90		255.9
FEDERAL WH		567.33		858.36		1.393.60		1,393.6
PENNSYLVANIA WH		192.74		343.21		541.90		541.9
PENNSYLVANIA SUI EE		4.45		7.99		12.61		12.6
AMBLER		53.39		99.79		147.71		147.7
PHILADELPHIA		27.13		27.13		55.95		55.9
AMBLER LST		12.00		38.00		56.00		56.0
WISSAHICKON SD (AMBLER)		2.46		5.08		14.57		14.5
Total Employee Taxes:		1,339.70		2,234.73		3,572.62		3,572.6
Deductions:								
Federal Tax Levy	+	53.00		53.00		53.00		53.0
Child Support		82.78		281.36		419.58		419.5
Medical Pre-tax		42.46		112.38		177.55		177.5
Vision Pre-tax		30.25		107.45		146.15		146.1
Delta Pre-tax		11.55		44.05		73.10		73.1
401K		171.95		359.78		518.24		518.2
Total Deductions:		391.99		958.02		1,387.62		1,387.6
Netpay:		4,630.31		8,740.24		13,577.87		13,577.8
Employer Taxes:								
SOC SEC ER	†	389.21		693.10		1,094.38		1,094.3
MED ER		91.00		162.07		255.90		255.9
FUTA ER		37.66		67.05		105.88		105.8
PENNSYLVANIA SUI ER		234.01		420.92		663.90		663.9
		751.88		1,343.14		2,120.06		2,120.0

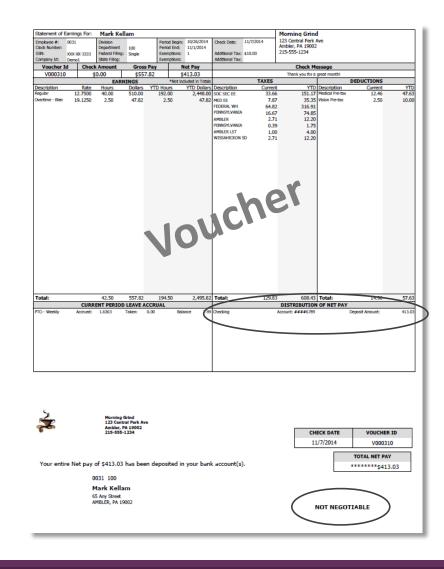
Earnings and deductions detail for current payroll, monthto-date, quarter-to-date, and year-to-date, grouped by department.



Pay Statement

This report contains a page for every live check / voucher generated in the current payroll run. The gross to net details for each check / voucher is included.







Direct Deposit Register

This report displays all employee and third party direct deposits for the current payroll run.

Pay Gro Check Da	ID: Demo1 - The up: Weekly ate: 10/31/2014 ate: 10/8/2014		mber: 16	DIRECT DEPOSIT REGISTER The Coffee Shop DBA: Morning Grind			Period Begin Date Period End Date Pay Period Payroll Type	: 10/25/2014]
					ee Direct Depo				
Bank:	PNCBANK, NA	TIONAL A	SSOCIATION	Routing	Transit #: 03100	0053	Account #:	3456789	
		Employee	ł		Transit	Account	Deposit		
ivision	Department	Number	Employee Name		Number	Number	Amount	Description	
	100	0031	Mark Kellam		031000053	123456789	\$733.78	Checking	
	100	0031	Mark Kellam		031000053	123456789	\$378.00	Checking	
			The Coffee Shop				(\$1,111.78)		
			Number of Emplo	/ees			1		
			Number of Direct	Deposits			2		
			Number of Prenot	o Accounts			0		

 Company bank information

 Employee transactions and summary information



Exceptions

This report displays missing tax ID's for the company and employee tax and deduction exceptions.

Pay Gro Check Da	ID: Demo1 - The C up: Weekly ate: 10/31/2014 ate: 10/8/2014	Coffee Shon Run Number: 16		EXCEPTIONS The Coffee Shop DBA: Morning Grind		Period Begin Date: 10/19/2014 Period End Date: 10/25/2014 Pay Period: 7 Payroll Type: Regular Payroll		
ception T valid Tax II) - New Jersey			IN format for tax agency Gross Income Tax				 Tax id discrepancie
x & Dedu vision	ction not taken Department	due to insufficie Employee ID		Туре	Title	Calculated	Taken	ale el oparior
	100	0015	Stephen M Jackson	Pre-Tax DED	Vision Pre-tax	4.25	.00	
	100 100	0015 0015	Stephen M Jackson Stephen M Jackson	Pre-Tax DED Pre-Tax DED	Vision Pre-tax Dental Pre-tax	4.25 2.15	.00 .00	
								Employee t ⁱ
	100	0015	Stephen M Jackson	Pre-Tax DED	Dental Pre-tax	2.15	.00	 Employee ta
	100 100	0015 0017	Stephen M Jackson Patty Lawrence	Pre-Tax DED Pre-Tax DED	Dental Pre-tax Medical Pre-tax	2.15 15.00	.00 .00	 Employee tages and deduction
	100 100 100	0015 0017 0017	Stephen M Jackson Patty Lawrence Patty Lawrence	Pre-Tax DED Pre-Tax DED Pre-Tax DED	Dental Pre-tax Medical Pre-tax Vision Pre-tax	2.15 15.00 2.15	.00 .00 .00	 and deduct
	100 100 100 100	0015 0017 0017 0017	Stephen M Jackson Patty Lawrence Patty Lawrence Patty Lawrence	Pre-Tax DED Pre-Tax DED Pre-Tax DED Pre-Tax DED	Dental Pre-tax Medical Pre-tax Vision Pre-tax Dental Pre-tax	2.15 15.00 2.15 4.25	.00 .00 .00	 Employee t and deduct exceptions
	100 100 100 100 100	0015 0017 0017 0017 0017 0001	Stephen M Jackson Patty Lawrence Patty Lawrence Patty Lawrence Mark Adams	Pre-Tax DED Pre-Tax DED Pre-Tax DED Pre-Tax DED Garnishment	Dental Pre-tax Medical Pre-tax Vision Pre-tax Dental Pre-tax Child Support	2.15 15.00 2.15 4.25 150.00	.00 .00 .00 49.00	 and deduct
	100 100 100 100 100 100	0015 0017 0017 0017 0001 0001	Stephen M Jackson Patty Lawrence Patty Lawrence Patty Lawrence Mark Adams Charles Evans	Pre-Tax DED Pre-Tax DED Pre-Tax DED Pre-Tax DED Garnishment Pre-Tax DED	Dental Pre-tax Medical Pre-tax Vision Pre-tax Dental Pre-tax Child Support Medical Pre-tax	2.15 15.00 2.15 4.25 150.00 15.00	.00 .00 .00 49.00 .00	 and deduct



New Employee and Change Audit

This report displays new employees and changes made to employee records in the current payroll run.

Pay Group Check Date	D: Demo1 - The Coffee Shop D: Weekly 2: 10/10/2014 2: 10/8/2014 Run Num			NEW EMPLOYEE AN The Coffe DBA: Morn	ee Shop	Г	Period Begin Date: 10/9/2014 Period End Date: 10/16/2014 Pay Period: 6 Payroll Type: Regular Pay	
				New Employ	ees			
Division	Department	Employee ID	Name	Рау Туре	Salary/Rate	Hire Date	Direct Deposit	
	100 - Counter	0031	Mark Kellam	Hourly	12.7500	10/8/2014 12:00:00 AM	031000053 123456789 Active Checki	ng
	100 - Counter	0021	Ruth Martin	Hourly	17.3000	10/2/2014 12:00:00 AM	None	
				Employee Upo	lates			
Employee ID	Name	Category	Description	Previous	Value	New Value	Date/Time	User Name
0001	Mark Adams	Deduction	401K - Percent			3.00	10/3/2014 10:31:30 AM	carolkadmin
001	Mark Adams	Garnishme	nts CS - Amount			150.00	10/3/2014 1:52:09 PM	carolkadmin
001	Mark Adams	Garnishme	nts CS - Payee			1001	10/3/2014 1:52:09 PM	carolkadmin
001	Mark Adams	Garnishme	nts CS - Sequence			0	10/3/2014 1:52:09 PM	carolkadmin
001	Mark Adams	Organizatio	ons Department			100	10/7/2014 10:29:38 AM	carolkadmin
001	Mark Adams	Personal	Gender			м	10/3/2014 10:28:12 AM	carolkadmin
002	Julie Baker	Deduction	401K - Percent			10.00	10/3/2014 10:31:12 AM	carolkadmin
002	Julie Baker	Organizatio	ons Department			100	10/7/2014 10:29:48 AM	carolkadmin
002	Julie Baker	Personal	Gender			F	10/8/2014 9:20:14 AM	carolkadmin
0003	John Carson	Memo Calc	Company Match -	Start Date		10/3/2014	10/3/2014 10:13:37 AM	carolkadmin
003	John Carson	Organizatio	ons Department			200	10/7/2014 10:29:55 AM	carolkadmin



Retirement Report

This report displays deferred comp plans assigned to employees with Current, MTD, QTD, and YTD accumulations for EE contributions and loans and ER matches.

Pay (Check				RETIREMENT REPORT The Coffee Shop DBA: Morning Grind				Period Begin D Period End D Pay Per Payroll Ty			
Emp #		SSN	Status	Hire Date	Rehire Date Term Date	Contr.	Current	MTD	QTD	YTD	
001											Employ
					401(k) Plan Eligible Wages		281.25	2,490.62	2,490.62	2,490.62	Employ deferre
					Company Match		8.44	24.56	24.56	24.56	
					401K	3.0000%	8.44	24.56	24.56	24.56	
002	Baker, Julie	321-55-4444	Active	9/25/2013							comp c
					401(k) Plan Eligible Wages		125.00	2,437.48	2,437.48	2,437.48	00mp 0
					Company Match		5.31	22.44	22.44	22.44	
					401K	10.0000%	12.50	52.81	52.81	52.81	
003	Carson, John	654-44-3333	Active	9/25/2013							
					401(k) Plan Eligible Wages		297.38	4,905.80	4,905.80	4,905.80	
					Company Match		12.64	23.21	23.21	23.21	
					401K	6.0000%	17.84	237.96	237.96	237.96	1



401(k) Plan Totals:	Current	MTD	QTD	YTD
401(k) Plan Eligible Wages	2,572.07	25,685.27	25,685.27	25,685.27
401K	104.18	748.24	748.24	748.24
Company Match	26.39	98.81	98.81	98.81